GO TEAM PRINCIPAL'S REPORT JANUARY 23, 2024

Dobbs Elementary

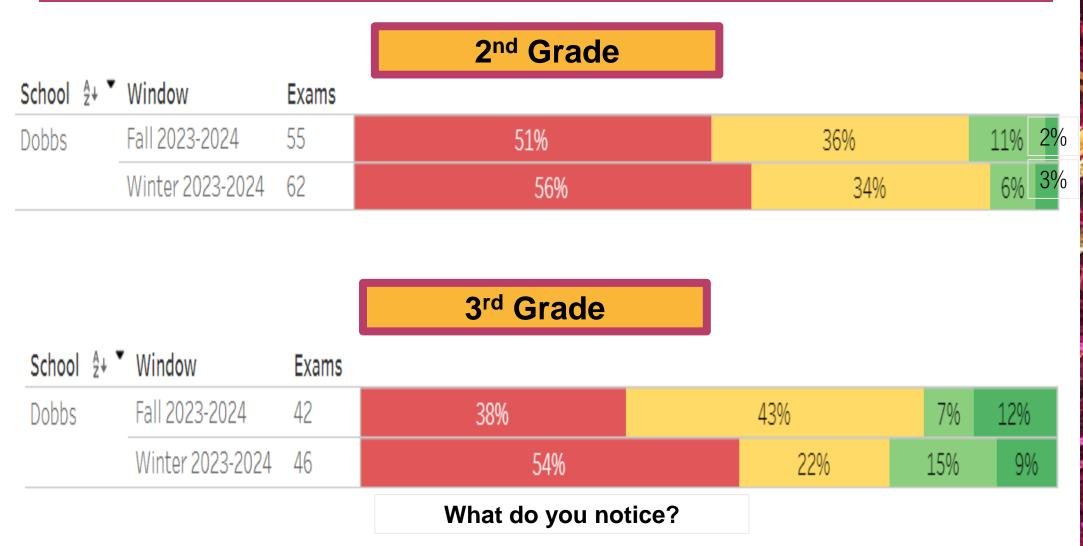
WINTER MAP DATA SOUTH ATLANTA CLUSTER

Fall to Winter 2023-2024 (Overall)

and the states

School	Window	Exams				
Cleveland	Fall 2023-2024	142	51%	28%	19%	
	Winter 2023-2024	134	44%	33%	19% 4%	
Heritage	Fall 2023-2024	272	51%	26%	20%	
	Winter 2023-2024	272	53%	29%	15%	
Hutchinson	Fall 2023-2024	178	55%	27%	15%	
	Winter 2023-2024	174	49%	35%	14%	RD
Dobbs 🖌	Fall 2023-2024	192	46%	40%	10% 4%	
	Winter 2023-2024	209	54%	33%	11%	
Humphries	Fall 2023-2024	146	61%	24%	12%	
	Winter 2023-2024	155	63%	25%	10%	
School	Window	Exams				_
Heritage	Fall 2023-2024	272	51%	33%	15%	
	Winter 2023-2024	273	53%	34%	12%	
Cleveland	Fall 2023-2024	143	49%	37%	12%	
	Winter 2023-2024	134	49%	37%	13%	
Humphries	Fall 2023-2024	146	51%	40%	8%	
	Winter 2023-2024	155	50%	37%	12%	MAT
Hutchinson	Fall 2023-2024	178	49%	40%	11%	
	Winter 2023-2024	174	53%	35%	11%	
Dobbs	Fall 2023-2024	193	46%	44%	10%	
	Winter 2023-2024	205	47%	45%	7%	

MAP READING



MAP READING

			4 th Gra	de		
School	Window	Exams				
Dobbs	Fall 2023-2024	55	56%		38%	4% 2
	Winter 2023-2024	58	57%		33%	10%
			5 th Grac	le		
School ^A _Z +	• Window	Exams				
Dobbs	Fall 2023-2024	40	33%	45%		23%
	Winter 2023-2024	43	47%		42%	12%
			What do you	notice?		



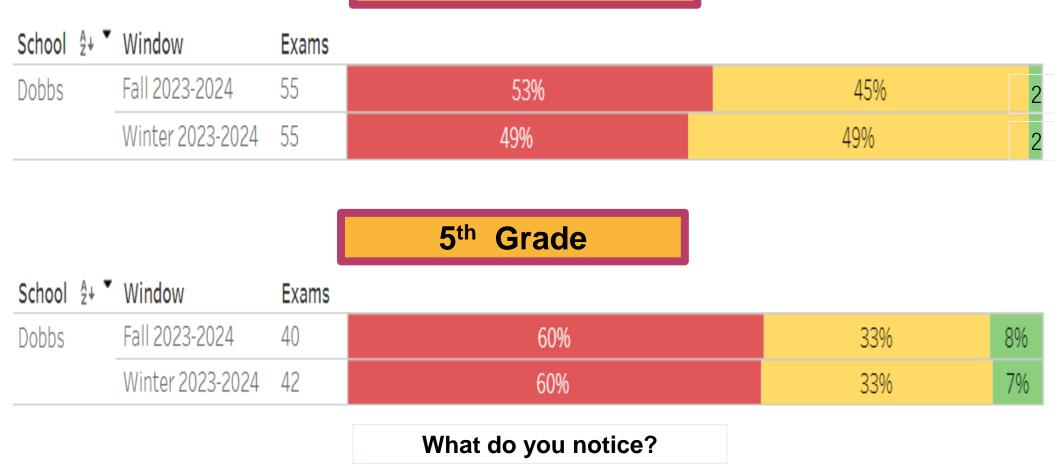
MAP MATH

2nd Grade

School 🛓 🔭	Window	Exams			
Dobbs	Fall 2023-2024	56	39%	52%	9%
	Winter 2023-2024	62	44%	52%	5%
		-	3 rd Grade		
School 2+		Exams			
Dobbs	Fall 2023-2024	42	33%	40%	24% 2
	Winter 2023-2024	46	39%	43%	15% 2

MAP MATH

4th Grade



WRITE SCORE – 3RD GRADE

essay test results Oct-30 GA Writing Desert Survivors

John Wesley Dobbs Elementary School



STUDENTS RECEIVING EACH SCORE (# students - %) = 0 (27-65%) = 5 (0-0%) = 1 (4-9%) = 6 (0-0%) = 2 (8-19%) = 7 (0-0%) = 3 (1-2%) = 4 (1-2%)

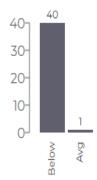
GRADE LEVEL AVERAGES

0.66 / 7 RAW SCORE

0.37/4 Idea Dev, Org, & Coherence 0.29/3 Language Usage and Conventions

STUDENTS AT AVERAGE BREAKS

1-3: Below, 4-5: Avg, 6-7: Above



AREAS FOR IMPROVEMENT

Includes scores of Weak, Missing or Insufficient

Idea Dev, Org, & Coherence:			Language Usage and Conventions:		
Introduction	13 students	(31%)	Sentence Formation	9 students	(21%)
Conclusion	13 students	(31%)	Usage	7 students	(17%)
Dev of Support	13 students	(31%)	Spelling	6 students	(14%)



WRITE SCORE – 4TH GRADE

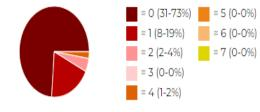
Oct-30 GA Writing Desert Dwellers

John Wesley Dobbs Elementary School



STUDENTS RECEIVING EACH SCORE

(# students - %)

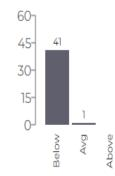


GRADE LEVEL AVERAGES

0.38/7 raw score

0.29/4 Idea Dev, Org, & Coherence 0.1/3 Language Usage and Conventions STUDENTS AT AVERAGE BREAKS 1-3: Below, 4-5: Avg, 6-7: Above

1-3. Below, 4-3. Avg, 0-7. Abo



AREAS FOR IMPROVEMENT

Includes scores of Weak, Missing or Insufficient

Language Usage and Conventions:		
nts (23%)		
nts (23%)		
nts (23%)		
n	its (23%) its (23%)	



WRITE SCORE – 5TH GRADE

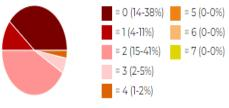
Oct-30 GA Writing Cave Dwellers



John Wesley Dobbs Elementary School

STUDENTS RECEIVING EACH SCORE

(# students - %)



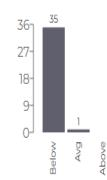
GRADE LEVEL AVERAGES

1.22 / 7 raw score

- 0.67 / 4 Idea Dev, Org, & Coherence
- 0.56/3 Language Usage and Conventions

STUDENTS AT AVERAGE BREAKS

1-3: Below, 4-5: Avg, 6-7: Above



AREAS FOR IMPROVEMENT

Includes scores of Weak, Missing or Insufficient

Idea Dev, Or	Idea Dev, Org, & Coherence:			Language Usage and Conventions:		
Dev of Support	22 students	(61%)	Sentence Formation	15 students	(41%)	
Transitions	21 students	(58%)	Usage	11 students	(30%)	
Focus	21 students	(58%)	Punctuation	6 students	(16%)	





CCRPI – Content Mastery Overview



WHAT IS CONTENT MASTERY?

Content Mastery addresses whether students are achieving at the level necessary to be prepared for the next grade, college, or career. This component includes achievement scores in English language arts, mathematics, science, and social studies on Georgia Milestones and Georgia Alternate Assessment 2.0.

HOW DID THE SCHOOL PERFORM ON CONTENT MASTERY?

28.1 ↑ ***

26.30

28.19

HOW DID THE DISTRICT AND STATE PERFORM?	DISTRICT SCORE STATE SCORE	55.2 64.7
	ENGLISH LANGUAGE ARTS	29.69 🛧 +6.87
HOW DID THE SCHOOL PERFORM ON EACH CONTENT AREA?	100.00% Participation Rate MATHEMATICS 100.00% Participation Rate	26.30 • +2.23

MATHEMATICS 100.00% Participation Rate

SCIENCE 100.00% Participation Rate



CCRPI – Closing Gaps Overview 2023

Closing Gaps



WHAT IS CLOSING GAPS?

Closing Gaps sets the expectation that all students and all student subgroups make improvements in achievement rates. This component is based on CCRPI improvement targets for academic achievement, which are represented by improvement flags, and it provides an opportunity for schools to demonstrate the progress made in improving student performance among all student subgroups.

HOW DID THE SCHOOL PERFORM ON CLOSING GAPS?

90.9

HOW DID THE DISTRICT AND STATE	DISTRICT SCORE	86.2
PERFORM?	STATE SCORE	66.7

PROGRESS SUMMARY

Progress

WHAT IS PROGRESS?

Progress measures how much growth students demonstrate in English language arts and mathematics and how well English learners are progressing towards English language proficiency. The English language arts and mathematics indicators utilize Student Growth Percentiles (SGPs) to measure how much growth students demonstrated relative to academically-similar students on Georgia Milestones and categorical growth for students on Georgia Alternate Assessment 2.0. English language proficiency measures whether students are improving within a performance band or moving up to another performance band, thus moving towards English language proficiency.

HOW DID THE SCHOOL PERFORM ON PROGRESS?

97.2

HOW DID THE DISTRICT AND STATE PERFORM?	DISTRICT SCORE STATE SCORE	89.9 85.8
HOW DID THE SCHOOL PERFORM ON EACH	ENGLISH LANGUAGE ARTS	99.50
INDICATOR?	MATHEMATICS	94.85



CCRPI – GROWTH OVER TIME

	2018 (Pre-Pandemic) Pre Ragin/McIntyre	2019 (Pre-Pandemic) Pre Ragin/McIntyre	2022 (Post Pandemic)	2023 Yr.1 Post CSI Identification
Content Mastery	35.3	35.5	24.2	28.1
Closing Gaps	75	35.7	NA	90.9
Progress	92.3	79.3	NA	97.2
Readiness	68.7	69.2	47.3	NA
CCRPI TOTAL	67.8	57.6	NA	NA



ANNOUNCEMENTS

- a. Title I Family Engagement/Bingo Night Jan. 24th @ 4:00pm 6:00pm
- b. Principal's Celebration for Students Jan. 26th
- c. Academic Family Engagement Night Feb. 1st @4:00pm 6:00pm
- d. Dobbs Food Pantry Feb. 7th @ 3:00pm 5:00pm
- e. Science Fair Feb. 13th
- f. Reading Buddies Feb. 28th @ 11:00am 12:00pm
- g. Black History Program Mar. 1st

